

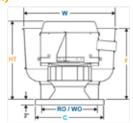
Direct Drive Centrifugal Upblast / Wall

For Special Custom Order Products - Once in production non-cancellable, non-returnable under any circumstance.

CDU Model

Roof and Wall Mount Versatility





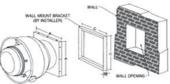
1 Year Warranty **Features**

- High Vertical Discharge Prevents Recirculation
- Rubber Vibration Isolators for Quiet Operation
- Non-Overloading, Backward Inclined Wheel
- **Emergency Disconnect Switch Standard** Compact Size for Easy Installation
- Variable Speed Control Standard





"Airmaster Fan certifies that Model ARD shown herein is (or are) licensed to bear the AMCA Seal. The ratings shown are based on tests and procedures performed in accordance with AMCA Publications 211 and AMCA Publication 311 and comply with the requirements of the AMCA Certified Ratings Program.



CDU Wall Mounting Details

| Model | Α | С | WO | Bracket EDP |
|-----------|----|------|----|-------------|
| CDU100-2 | 19 | 18 ½ | 13 | 32717 |
| CDU120-2 | 19 | 18 ½ | 13 | 32717 |
| CDU300B-2 | 21 | 20 ½ | 16 | 32718 |
| CDU330B-2 | 21 | 20 ½ | 16 | 32718 |
| CDU500B-2 | 21 | 20 ½ | 16 | 32718 |

CDU Dimensions (in.) Catalog No. Ht C **RO or WO** CDU100-2 14 1/2 17 3/4 19 9 1/2 13 CDU120-2 18 22 19 14 1/2 13 CDU300B-2 25 1/4 25 1/2 21 18 ½ 16 CDU330B-2 25 1/4 25 ½ 21 18 ½ 16 CDU500B-2 27 1/4 28 1/8 21 21 1/2 16

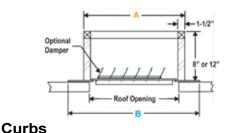
115V, 1 Speed, 1 Phase, Open Drip Proof Motor

| EDP | Catalog No. | Wheel | НР | RPM | Tip | | Capacity (CFM) at "S.P. | | | | | | | Max Ship Sones Wt. | | | |
|-------|-------------|-------|-----|------|-------|------|-------------------------|------|------|------|------|------|------|-----------------------|------|-------|----------------|
| No. | outulog No. | Dia. | | 13 | Speed | 0" | 1/8" | 1/4" | 3/8" | 1/2" | 5/8" | 3/4" | 1" | 1 1/4" | 1 ½" | Sones | 30 40 50 |
| 32637 | *CDU100-2 | 8 3/4 | .08 | 1600 | 3770 | 537 | 493 | 447 | 398 | 343 | 280 | 204 | | | | 9.0 | 30 |
| 32638 | CDU120-2 | 10 ½ | .08 | 1525 | 4192 | 870 | 840 | 760 | 700 | 600 | 500 | 360 | | | | 11.0 | 40 |
| 32642 | CDU300B-2 | 11 ¾ | 1/4 | 1525 | 4691 | 1210 | 1150 | 1100 | 1050 | 990 | 900 | 840 | 610 | | | 12.0 | 50 |
| 32728 | CDU330B-2 | 11 ¾ | 1/3 | 1700 | 5229 | 1390 | 1345 | 1270 | 1220 | 1150 | 1060 | 1000 | 840 | 650 | | 14.7 | 50 |
| 32643 | CDU500B-2 | 13 ¾" | 1/2 | 1650 | 5940 | 2100 | | 2000 | | 1800 | | 1600 | 1350 | 1100 | 750 | 18.9 | 55 |

*CDU100-2 is UL 705 Listed. Performance shown is for installation type A: Free inlet, Free outlet. Performance ratings do no include the effects of appurtenances in the airstream. Power rating (BHP) does not include transmission losses. The sound ratings shown are loudness values in fan sones at 5 ft. (1.5m) in a hemispherical free field calculated per AMCA Standard 301. Values shown are for Installation Type A: Free inlet hemispherical sone levels. Variable speed control allows for 50% range of stated CFM. Speed control can be wired for low or high speed. Performance shown is for installation Type A; Free Inlet, Free Outlet. Performance includes effect of bird screen in the airstream. Speed (RPM) shown is nominal and performance is based on actual speed of test.

Roof Mount Damper Motor Kit

| EDP No. | Catalog No. |
|---------|-------------|
| 94283 | Motor Kit |



Wall / Roof Gravity Damper

| EDP No. | Catalog No. | Use w | Use with CBU Catalog No. | | | | | |
|------------|----------------|--------------------|--------------------------|-----------|---|--|--|--|
| 32452 | BD14.5A | CDU100-2, CDU120-2 | | | | | | |
| 32453 | BD16.75A | CDU300B-2 | CDU330B-2 | CDU550B-2 | 4 | | | |

Accessories

| EDP No. | Catalog No. | Description |
|---------|-------------|------------------------------|
| 62000 | Curb Hinge | Curb Hinge |
| 62001 | Bird Screen | Bird Screen for CDU100 - 120 |
| 62002 | Bird Screen | Bird Screen for CDU300 - 500 |
| 62003 | Grease Box | Grease Box |

Note: Cannot use a Bird Screen and a Grease Box on the same fan.

| EDP | Catalog No. | Curb | Curb Dimensions | | | | Hoov | Ship | | |
|-------|-----------------|------|-----------------|-------|--------------|-----------------|--------------------------|-----------|-----------|-----|
| No. | No. Catalog No. | | A Sq. | B Sq. | Roof Opening | Damper Cat. No. | Use with CDU Catalog No. | | | Wt. |
| 31100 | PACA17.75-8 | 8" | 17 ¾" | 23 ¾" | 13" | BD14.5A | CDU | 100-2 | CDU120-2 | 17 |
| 31101 | PACA17.75-12 | 12" | 17 74 | 23 74 | 13 | BD 14.5A | CDU | 100-2 | | |
| 31102 | PACA20-8 | 8" | 20" | 24" | 16" | BD16.75A | CDU300B-2 | CDU330B-2 | CDU550B-2 | 20 |
| 31103 | PACA20-12 | 12" | 20 | 24 | 10 | DD 10.75A | CD0300B-2 | CD0330B-2 | CD0550B-2 | 20 |

Note: Pitched and Peaked Curbs Available. For Pitched Roof Curb Price, multiply flat roof curb price by 1.67. For Peaked Roof Curb Price, multiply flat roof curb price by 2.22. Please specify Pitched or Peaked when ordering. Metal roofs, consult factory for sizing and pricing. Wall Mount Brackets Available, contact factory.

